## Omniflex Remote Monitoring Specialists

*An Overview of Omniflex Cathodic Protection and Remote Monitoring Technology* 









#### 





#### Designers and Manufacturers of

#### Alarm and Event Manageme

Alarm Annunciation Interlock Alarms and Indication Networked Alarm Annunciation Sequential Events Recording Alarm and Fault Recording Date and Time Stamping at Source

#### I/O Systems

Signal Conditioning Loop Isolation and Sp<sup>pr</sup>ting Two Wire Trans-

#### a Acqu

CADA and DCS I/O systems Point to Point Telemetry Networked Telemetry Monitoring and Control nalogue Data Acquisition Radio and GSM Fibre Optic Cable

ww.omniflex.cov



Designing & manufacturing

- Industrial instrumentation
- for the world's best companies

#### since 1965











#### In the Harshest Environments











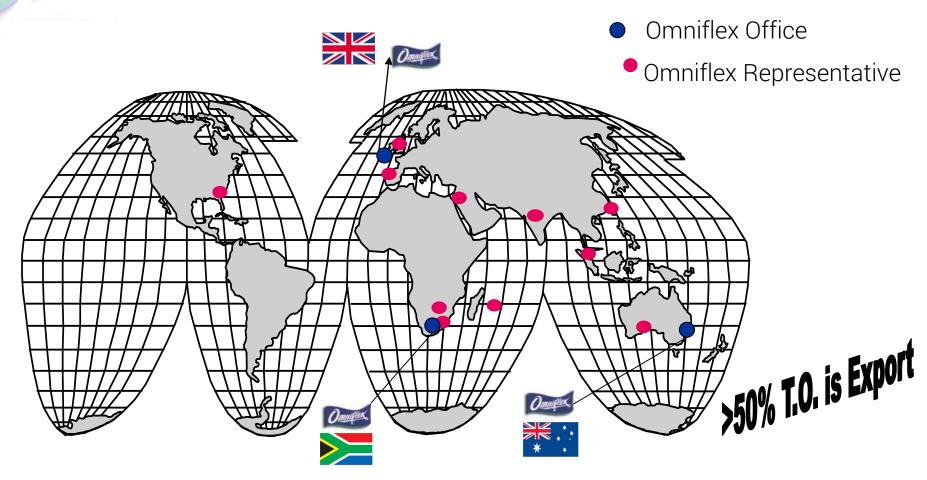




















## Remote Monitoring Specialists with expertise in critical applications

Our Mission:





## To enable anyone to monitor anything





#### Business Areas

#### Alarm and Event **Recorders**




#### **Automation and Control**

#### **Telemetry and Data** Acquisition



#### **Cathodic Protection**

#### Signal Conditioning & **Interface Systems**

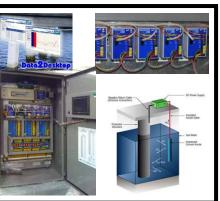














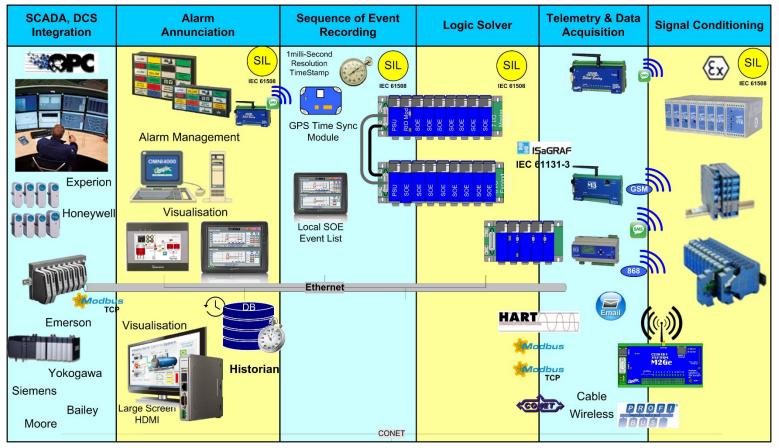






## Range of Product Applications

#### **Omniflex Scope of Supply Plant Architecture**







## PowerView CP

## Cathodic Protection for the 21<sup>st</sup> Century

In partnership with IEV Group :

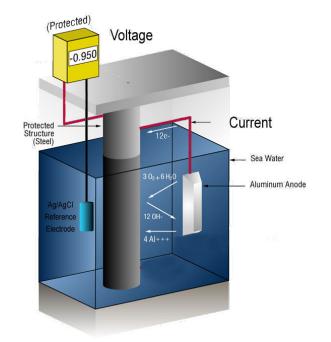


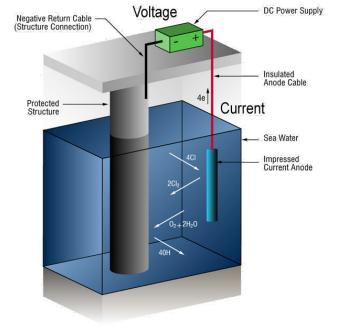


REMOTE MONITORING SPECIALISTS



## Cathodic Protection 101





#### Galvanic (Sacrificial Anodes)

#### Impressed Current (Transformer Rectifiers)





#### History of Cathodic Protection

- 1824 Sir Humphrey Davy's
- 1890 First CP attempts by Edison
- 1936 Cathodic Protection Society
- 1980 First commercial systems in steel
  - Used tapped transformer/rectifiers
  - Then Phase Control for better control







What has Changed?

Demonstrable Compliance

- Workplace Safety
- Environmental Concerns
- Energy Costs
- Cost of skilled manpower





What has Changed?



Embedded intelligence
Power Supply Technology
Communications Infrastructure
The World Wide Web















## Benefits of PowerView CP

# Improving life-cycle costs and efficiency of Cathodic Protection Systems



- Communications to the core
- Reliability
- Serviceability
- Efficiency
- Flexibility

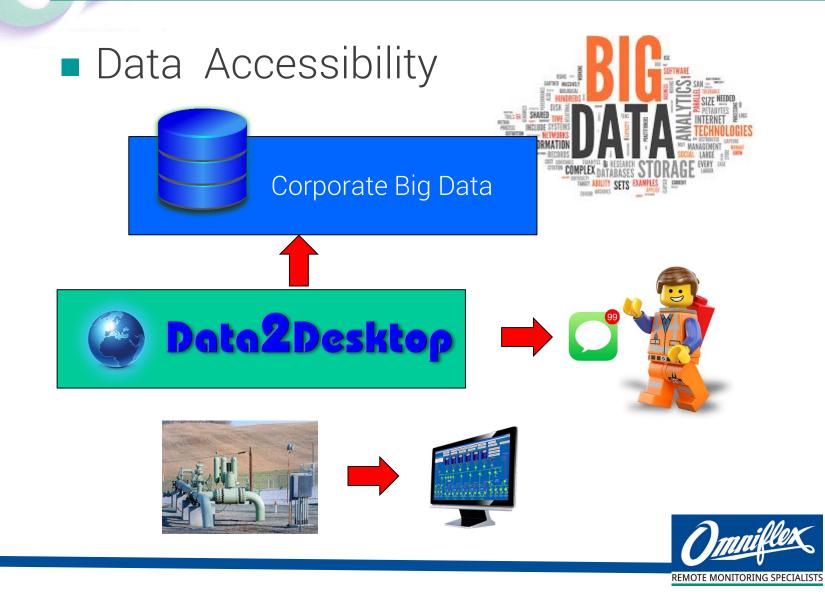








## Benefits of "The Cloud"



## Assessing the Risks

#### Obsolescence

• Don't computers become obsolete quickly?

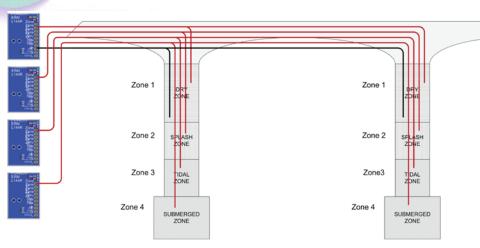
## Reliability

- Isn't older technology more reliable?
- Serviceability
  - Isn't simple electronics easier to service?
- Usability
  - Aren't these systems more difficult to use?

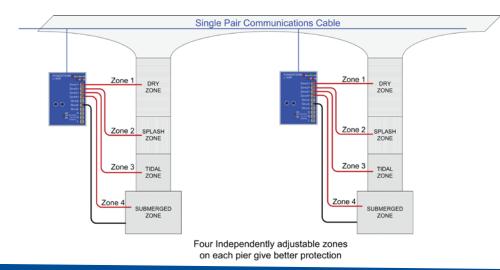
REMOTE MONITORING SPECIALISTS



#### Solutions for Concrete structures



Four shared zones across piers with uncertain current splitting



Traditional CP

Distributed CP







A800R-15

A8002-15

A800R-1

A800R-15





#### High Efficiency "Blade" TR's minimises space

Model	Power	*-15	*-24	*-48	*-60
A800R-xx*	800W	15V 50A	24V 30A	48V 15A	60V 12A
A1500R-xx*	1500W	15V 100A	24V 60A	48V 30A	60V 25A
A3000R-xx*	3000W	15V 150A	24V 120A	48V 60A	60V 50A





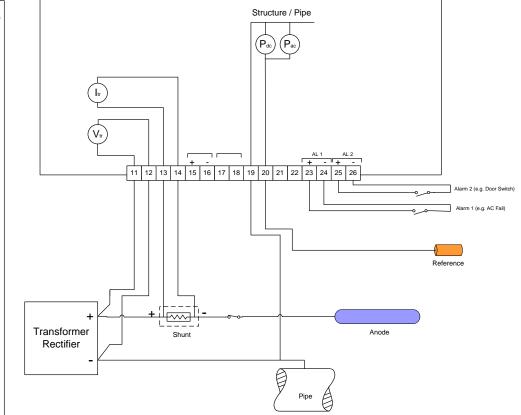


#### Adding Remote Monitoring to existing CP









Teleterm D3 - Cathodic Protection Remote Monitoring unit for Legacy and conventional Transfornmer Rectifiers







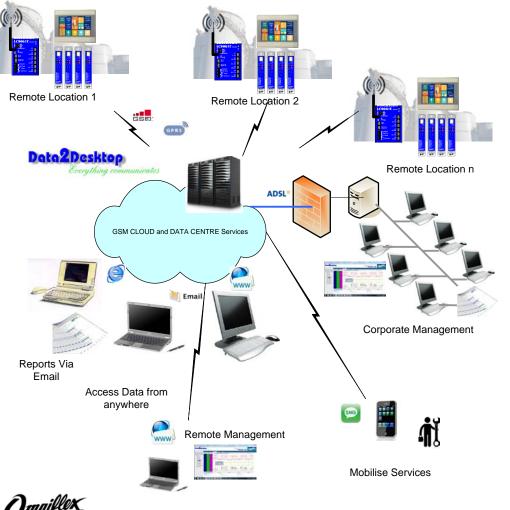
Amnill REMOTE MONITORING SPECIALISTS

In partnership with IEV Group :



**Remote Monitoring Made Simple** 

### Remote Monitoring & Control Overview



In partnership with IEV Group :

Data2Desktop System Overview

www.omniflex.com





#### Enterprise View

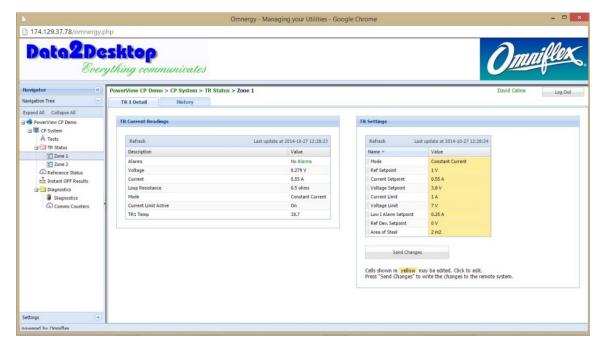
- Aggregate your Monitored Data
- Share your Data with CP engineering experts
- Management
- Mobilise Services
- Alerts





## Managing Your Assets Remotely

#### TR Set-up and Status







#### Log Data at user define intervals

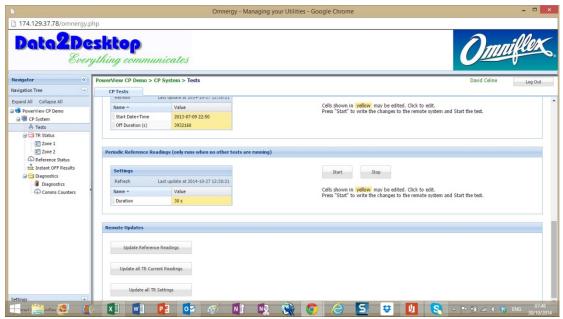
Data2De	sktop	unical	es.							Om	niflex
Navigator «	PowerView CP Demo >	· CP System	> TR Status	> Zone 1		_				David Celine	Log Out
Navigation Tree	TR 1 Detail	History									
Expand All Collapse All											
PowerView CP Demo     GP System     A Tests     Tests     The Status	From Date: Blank for 62 days of	dəta	From Blank	Time: ( for 00:00			Fo Date: Blank for latest		To Time: Blank for 00:00		CSV Refresh
Zone 1	History										
Cone 2  Cone 2  Reference Status  Instant OFF Results  Chagnostics  Diagnostics  Comme Counters	Update Time	Alarms	Voltage	Current	Loop Resist	tanc Mode	Current L	imit A TR1 Temp			
	2014-10-27 12:28:23	0	0.172	0.35	0.4	2	1	38.6			
	2014-10-27 12:24:26	0	0.172	0.35	0.4	2	1	38.6			1
	2014-10-27 12:20:39	0	0.172	0.35	0.4	2	1	38.5			
	2014-10-27 12:15:38	0	0.172	0.35	0.4	2	1	38.4			
Commis Counters	2014-10-27 12:10:31	0	0.172	0.35	0.4	2	1	38.2			
	2014-10-27 12:05:32	0	0.172	0.35	0.4	2	1	38.1			
	2014-10-27 11:55:31	0	0.172	0.35	0.4	2	1	37.8			
	2014-10-27 11:50:36	0	0.172	0.35	0.4	2	1	37.4			
	2014-10-27 11:45:29	0	0.172	0.35	0.4	2	1	37.1			
	2014-10-27 11:40:35	0	0.172	0.35	0.4	2	1	36.7			
	2014-10-27 08:55:29	0	0.172	0.35	0.4	2	1	37.4			
	2014-10-27 08:50:33	0	0.172	0.35	0.4	2	1	37.1			
	2014-10-27 08:45:33	0	0.172	0.35	0.4	2	1	36.5			
	2014-10-27 08:40:38	0	0.172	0.35	0.4	2	1	36			
	2014-10-27 08:35:32	0	0.172	0.35	0.4	2	1	35.2			
	2014-10-27 08:25:28	0	0.172	0.35	0.4	2	1	33			



# Opposed and the second second

## Comprehensive CP testing

- Instant Off
- Reference Status
- Depolarisation
- Interference





## Comprehensive CP testing

# Select a Test and Run it Remotely!Results are Logged

Data2De Everg	sktop ything communi	icates	Omniflen				
lavigator «	PowerView CP Demo > CP S	ystem > Tests	David Celine Log Out				
avigation Tree 📃	CP Tests						
xpand All Collapse All	Off Time	25					
😚 PowerView CP Demo 🖃 👹 CP System	Sample Delay	0.1 s					
📥 Tests							
TR Status Ten 1 Ten 2 T	Depolarisation Test						
Reference Status	Settings		Start Stop				
in Justant OFF Results ☐ Degrostics ☐ Commis Counters	Refresh Las	t update at 2014-10-27 12:30:21					
	Name -	Value	Cells shown in yellow may be edited. Click to edit. Press "Start" to write the changes to the remote system and Start the test.				
	Duration	5.0 h	Press Start to write the changes to the remote system and Start the test.				
	Ref Reading Interval	0.5 h					
	Interference Test						
	Settings		Start Stop				
	Refresh Las	t update at 2014-10-27 12:30:21					
	Name 🔶	Value	Cells shown in yellow may be edited. Click to edit. Press "Start" to write the changes to the remote system and Start the test.				
	Start Date+Time	2013-07-09 22:50	Press start to write the changes to the remote system and start the test.				
	Off Duration (s)	3932160					



#### Trending System Parameters

#### System Parameters can be visualised graphically



In partnership with IEV Group :



#### Case Study - CP

- 5 distributed CP cabinets
- 85 Zones
- 195 references
- Harsh cramped conditions

All interconnected as a single system with remote monitoring and control.

The Omniflex engineers did a great job, and the system has performed flawlessly





In partnership with IEV Group :







### Case Study – Cathodic Protection 1

The savings would not have been possible without the

Corporation

Port of Melbourne

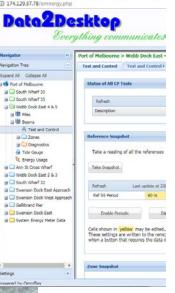
Omniflex technology.

Ian Godson CP Consultant – Webb Dock

- 17 CP Systems across 12 Sites
- Concrete and Steel Systems
- 6 Legacy systems
- 1084 Remotely Controllable Zones
- 2062 remotely readable references
- 287 kWatts of power

All remotely monitored, controlled and tested from a web browser.







#### Sunrise Energy Saldanha



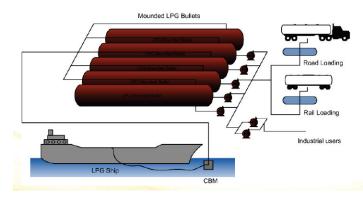
Sunrise Energy Saldanha – PowerView CP Automatic Control for Cathodic Protection



Sunrise Energy LPG Gas Bullets needed an ICCP system for a Classified Hazardous Area with Remote Monitoring and status notifications.

"The end client is extremely satisfied with the equipment provided. We have not had a single defect in the first two years of service"

Neil Webb Isinyithi Cathodic Protection Consulting Engineer.





5 LPG Gas Bullets

- 6 Zones
- 43 Coupons
- 27 References



PowerView CP Control Room Panel



After

Before Sand Covering







#### Engen Refinery Tank Farm



Engen Refinery Tank Farm – PowerView CP Automatic Control for Cathodic Protection



When Engen Refinery Tank Farm needed an ICCP system with Remote Monitoring to upgrade their Large Tank Farm.



Marshalling Panel with 12 TRUs

- 3 Systems of 12 Tanks per Panel
  - 12 x 1500W TRUs per Panel
  - PowerView CP Controller and HMI for in Plant Monitoring and Control



Internal View showing 6x 1500W TRUs

In partnership with IEV Group :





"Omniflex delivers an excellent product helping to ensure an extremely satisfied client."

Robyn Hulley Technical Director - Electrical Manufacturing

#### "COMBINING DISRUPTIVE TECHNOLOGIES AND PROVEN ENGINEERING CAPABILITIES"

## HEAD OFFICE

#### IEV GROUP SDN. BHD.

LEVEL 5, BLOCK A, MENARA PKNS, NO 17 JALAN YONG SHOOK LIN, 46050 PETALING JAYA, SELANGOR

#### WEBSITE:

WWW.IEVGROUP.COM

#### LINKEDIN:

WWW.LINKEDIN.COM/ COMPANY/IEVGROUP

**T:** +6(03) 7931 9921 **E:** INFO@IEV-GROUP.COM

#### INDIA iev engineering(india) pvt ltd

ADD: 201, LAVLESHCOURT, F/1412, W.P. VARDEROAD, BANDRA (WEST), MUMBAI – 400 050INDIA

ADD: F-04 & 05, TRIVENI COMMERCIAL COMPLEX, SHEIKH SARAI PHASE-1, NEW DELHI – 110 017INDIA

**T:** +91 11 26014949

VIETNAM

IEV TECHNOLOGIES VIETNAM LLC D39 FOSCO 40 BA HUYEN THANH QUAN STREET VO THI SAU WARD DISTRICT 03, HCMC, VIETNAM

T:: +84 28 3997 0196 F: +84 28 3997 0197 E:: INFO@IEV-GROUP.COM



In Partnership with :

